



PARKS

HEAVY DUTY THICKNESS PLANER



COMPACT • STURDY • LOW PRICED



Specifications

MODEL No. 95

Frame is constructed of heavy, well ribbed, cast iron. Base dimensions, 22 by 14 inches. Height overall, 22 inches.

Capacity: Will plane material up to 12 inches wide by 4 inches thick. Maximum cut, $\frac{1}{8}$ inch. Will take pieces as short as 6 inches and as thin as $\frac{1}{16}$ inch.

Table is one-piece casting, heavy ribbed, accurately planed. Is fitted to main pedestal by true machined ways. Adjustment is made with conveniently located hand wheel. Gibs are provided to assure accurate alignment of table to head.

Feed Rolls are machined from solid bar steel. Front in-feed roll is fluted to insure positive feed. Rear feed roll is machined and turned smooth. Both rolls are $1\frac{3}{4}$ inches in diameter. Pressure rolls are equipped with compression springs, conveniently adjusted.

Bearings are heavy duty ball bearings, equipped with alemite fittings.

Cutter Head is turned and machined from solid bar steel. This safety type head $3\frac{1}{4}$ inches diameter, fitted with three high speed knives. To get best results, we recommend a speed of 4,000 R.P.M. which will give 12,000 cuts per minute. At 4,000 R.P.M., material feeds at the rate of 16 feet per minute.

Chip Breaker and pressure bar completely guard the head and feed rolls and are easily removed for accessibility to all working parts.

Frame is furnished with graduated scale to determine the depth of cut.

Power Required: $\frac{1}{2}$ to 2 H.P.

Weight: Without motor, 220 pounds. Shipping weight, 265 pounds.

PARKS HEAVY DUTY 12x

*Offers Every Shop Mill Planer Precision and Ruggedness at a Sensationally **LOW PRICE***

When we originally designed the PARKS Heavy Duty 12" x 4" Planer, experienced woodworking machine men told us we could never do it. "Nobody," they said, "can build a bench planer that will turn out work with the precision and accuracy of mill planers and sell it at such a low price."

But years of quality woodworking machine manufacture had taught us better. We knew that anything can be done when you have the equipment, and experienced workmen to do it, and we had these in the PARKS plant.

The fact that more than 30,000 PARKS Heavy Duty 12" x 4" Planers are now in use is proof of our conviction. And the chief reason for the outstanding success of the PARKS Planer is the fact that it incorporates the precision features of some of the finest and most expensive mill Planers . . . and yet is priced so low that every shop, large or small, can afford to own one.

Check the features and specifications of the PARKS Planer and convince yourself that here at last is the ideal Planer for your shop.






TABLE ROLLS

These rolls, so necessary for accurate work, are usually found only on heavy mill Planers.



CUTTER HEAD

Cutter head is turned and machined from solid bar steel. This safety type head 3 1/4" diameter, is fitted with three high speed knives. To get best results, we recommend a speed of 4,000 R.P.M. which will give 12,000 cuts per minute. At 4,000 R.P.M., material feeds at the rate of 16 feet per minute.




POSITIVE DRIVE GEARS

Feed rolls are all driven by hardened steel gears of the type used on heavy cabinet Planers. This positive drive method prevents any slippage of material.


OPEN END BASE

Opening in base of PARKS Planer allows for ease in cleaning out shavings or adjusting motor.



THE **PARKS** WOODWORKING MACHINE


4-Inch THICKNESS PLANER



MODEL No. 96

DIRECT MOTOR DRIVE

In addition to the conventional pulley drive with rear motor or motor-in-base connection, every PARKS Planer is machined for easy installation of directly connected motor drive.



MODEL No. 97

A REAL HEAVY DUTY MACHINE THAT PAYS FOR ITSELF IN SAVINGS

A surprising range of work can be done with the PARKS Planer, as its sturdy, precision construction assures exceptional accuracy on the finest type of cabinet and pattern shop planing.

In the average shop the salvage of old material alone will go a long way toward paying the initial cost and low upkeep of the PARKS Heavy Duty 12" Planer.

Large industrial woodworkers find the PARKS Planer extremely economical for turning out small work and for salvaging for use short, thin and otherwise waste stock that larger Planers cannot handle.

Every PARKS Planer is completely ball bearing equipped throughout and is of heavy cast iron construction with a heavy fabricated steel base. It is sold with the assurance that unless it proves satisfactory in use, after ten days' trial, it can be returned at no expense to you. This has been our trial offer policy for over a period of fifty years.

CO., 1546 KNOWLTON ST., CINCINNATI, OHIO

WHAT PARKS USERS SAY...

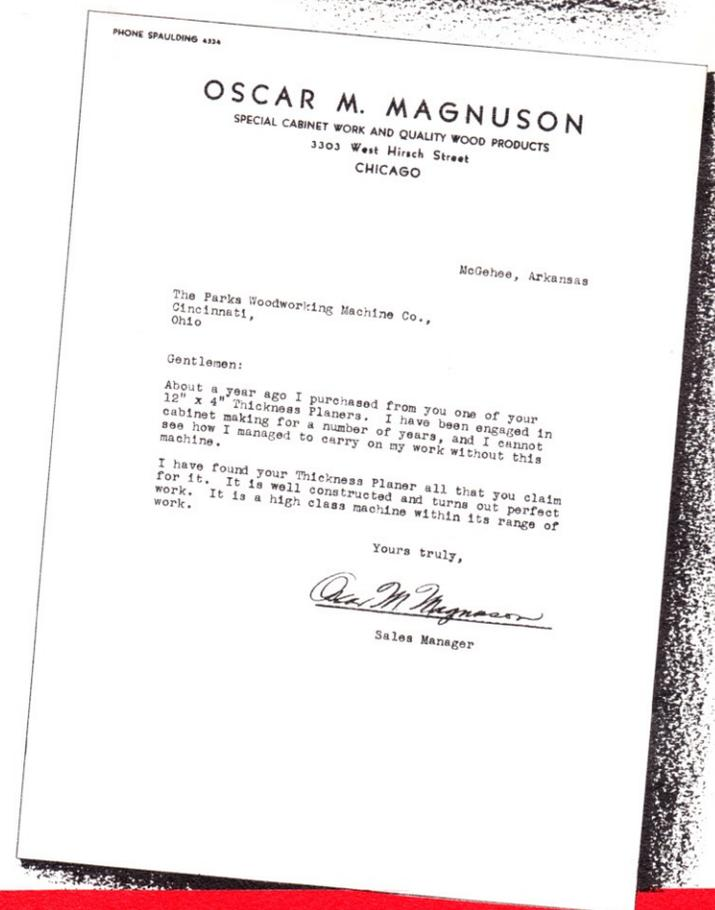
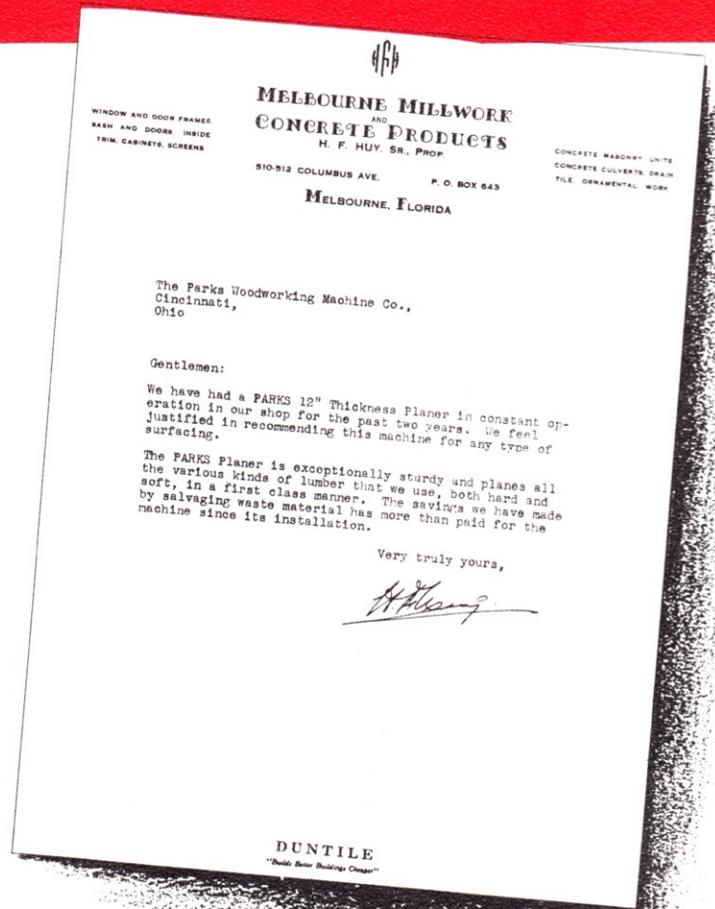
For nearly three-quarters of a century, Parks has manufactured reliable woodworking machinery for portable or shop use, which has given complete satisfaction to our many thousands of customers located in almost every section of the United States, as well as in Canada and many foreign countries. Here are a few of these thousands of Parks users:

- Akron Novelty & Wood Carving.....Akron, Ohio
- Badger Pattern Works.....Beloit, Wisconsin
- Beatrice High School.....Beatrice, Alabama
- Brubaker Planing Mill.....Lancaster, Pennsylvania
- Brunswick Pulp & Paper Co.....Brunswick, Georgia
- Carolina Builders Corp.....Raleigh, North Carolina
- Central Islip State Hospital.....Central Islip, New York
- Cincinnati Shaper Co.....Cincinnati, Ohio
- E. J. Clay & Son Lumber Co.....Bowling Green, Kentucky
- Cloquet High School.....Cloquet, Minnesota
- Duchesne School District.....Duchesne, Utah
- E. I. DuPont & Co.....Wilmington, Delaware
- Ford Motor Co.....Edgewater, New Jersey
- General Electric Co.....Richland, Washington
- Gulf Oil Co.....Pittsburgh, Pennsylvania
- Hercules Powder Co.....Bessemer, Alabama
- Interchemical Corp.....Cincinnati, Ohio
- Kaiser Metal Products, Inc.....Bristol, Pennsylvania
- Kenwood Senior High School.....Baltimore, Maryland
- Klusken's Carpenter Shop.....Iron Mountain, Michigan
- Ludlow High School.....Ludlow, Kentucky
- Madison Elementary School.....Phoenix, Arizona
- Mariemont High School.....Mariemont, Ohio
- McKenzie Boat Co.....McKenzie, Tennessee
- Mt. Carmel Sand and Gravel Co.....Mt. Carmel, Illinois
- St. Croix High School.....Woodland, Maine
- Standard Oil Co.....New Jersey
- Swift & Co.....Chicago, Illinois
- Sylvania Electric Products.....Tonawanda, New York
- U. S. Army.....Washington, D. C.
- U. S. Navy Dept.....Washington, D. C.
- U. S. Treasury Dept.....Washington, D. C.
- University of Illinois.....Urbana, Illinois
- Washington High School.....Washington, Indiana
- Willard Jr. High School.....Santa Ana, California

Parks Guarantee

Should any part of any of our machines prove defective in material or workmanship within one year from date of purchase, we will replace said part free of charge.

THE PARKS WOODWORKING MACHINE CO.
CINCINNATI, OHIO



SEND POST CARD FOR COMPLETE PARKS CATALOG



SINCE 1887

10 - 2
9 1/2 3

14
3 1/2
5 1/2
1 1/2